

Africa Oil Corp.

Production on the horizon and new opportunities for growth

A Lundin Group Company
AOI – TSX and Nasdaq Stockholm
AGM – April 19, 2018

New Strategy Being Implemented



Phased Lokichar Development

 Partners and Government now aligned on phased development that will limit upfront capital expenditures while allowing a Kenyan export pipeline to move forward

Exploration Growth Strategy

 Africa Oil gains significant exposure to high profile diversified exploration portfolio with a limited upfront investment or ongoing capital commitments

Potential acquisition of a Producing Asset

- Several Africa based production deals being evaluated
- Deploy portion of cash on hand targeting assets with free cash flow, gaining exposure to oil price recovery

Maintain Strong Balance Sheet

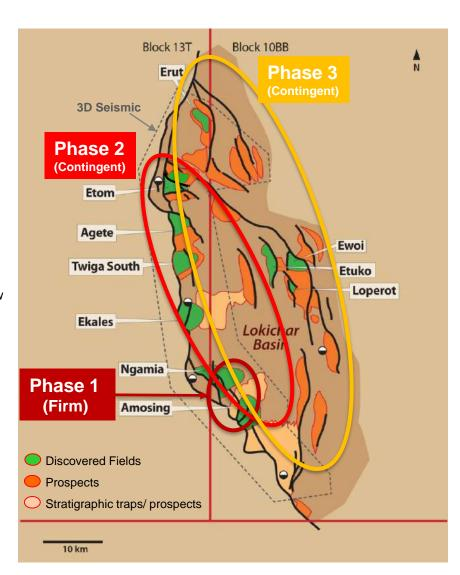
- Company has \$392 million million cash on hand with no debt as of end December
 2017
- Additional \$75 million carry from Maersk covers entire Kenya 2018/2019 budget
- Preserve ability to reach Kenya first oil, without issuing equity

South Lokichar Development Phases



Phase 1 – Amosing and Ngamia Sweet Spots (60 - 80k BOPD)

- Develop high productivity Auwerwer reservoirs in main fields
- Allows export pipeline to move forward, unlocking basin potential with minimal upfront investment
- Well and field performance will allow additional phases to be better defined and funded primarily from cash flow
- FEED: 2018
- Target FID: 2019
- Target First Oil: 2021/2022

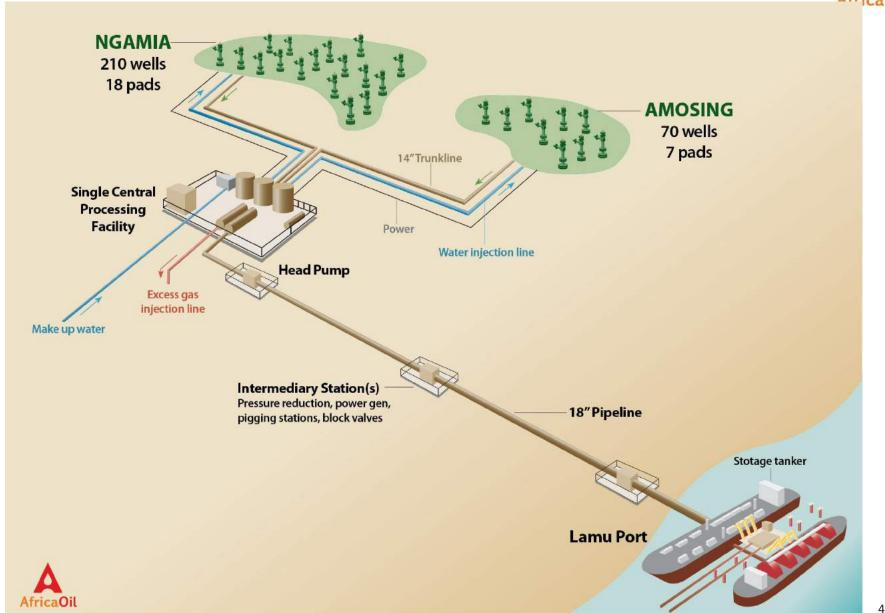


Phase 2/3 (Contingent) – Northern Fields and Exploration Upside (100-120k BOPD)

- With pipeline and CPF in place, incremental unit development costs expected to be greatly reduced and more marginal reservoirs and remote fields will become highly economic
- Up front cost savings by deferring inter-field pipelines, excess water handling and development wells
- Allows additional time to upgrade resources including exploration volumes
- Exploration and appraisal activity funded from cash flow

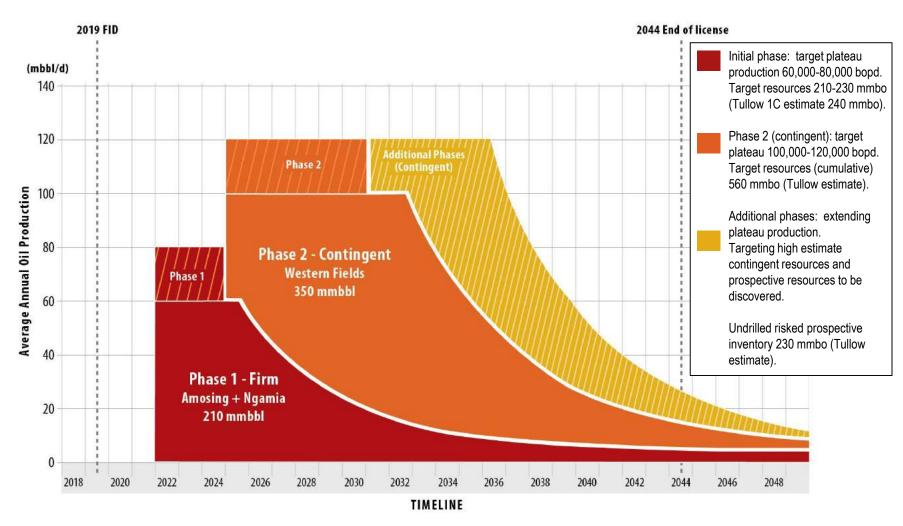
Lokichar Phase 1 Development Concept





Phased Development Production Profile

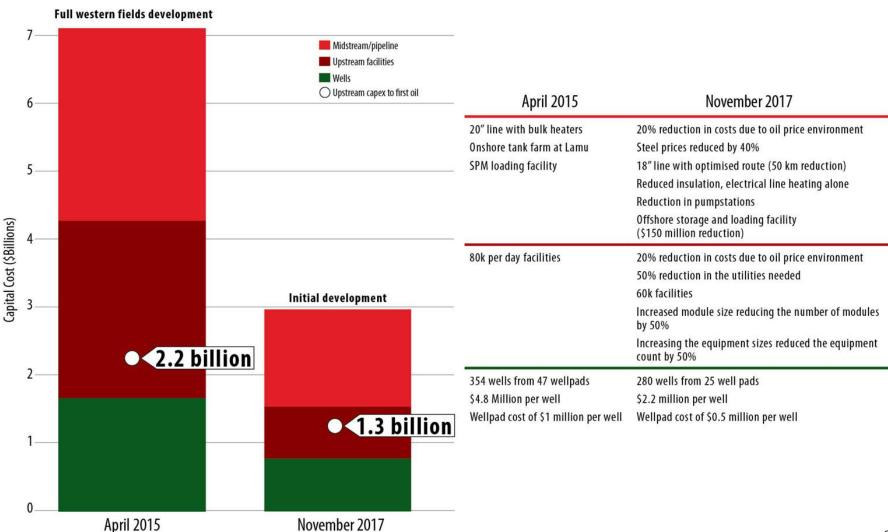




Production profiles are indicative and based on Tullow's (operator) updated assessment of resources (refer to Tullow press release dated February 7, 2018). Results of Africa Oil's most recent independent assessments of Contingent resources in accordance with National Instrument 51-101 in the South Lokichar basin are contained in the Company's press release dated May 10, 2016.

Development Cost Reductions – including Capex to First Oil





New Exploration Portfolio Approach



- Portfolio approach allows Africa Oil to access a larger number of highly prospective blocks, with near term wells, many of which are carried by majors, for a low entry cost and limited capital commitments
- \$50MM maximum combined investment will not impact Kenya development funding
- AOI has board representation and will be the largest or second largest shareholder in all portfolio companies

Impact Oil & Gas Limited (5 years) (ownership interest ~25%)

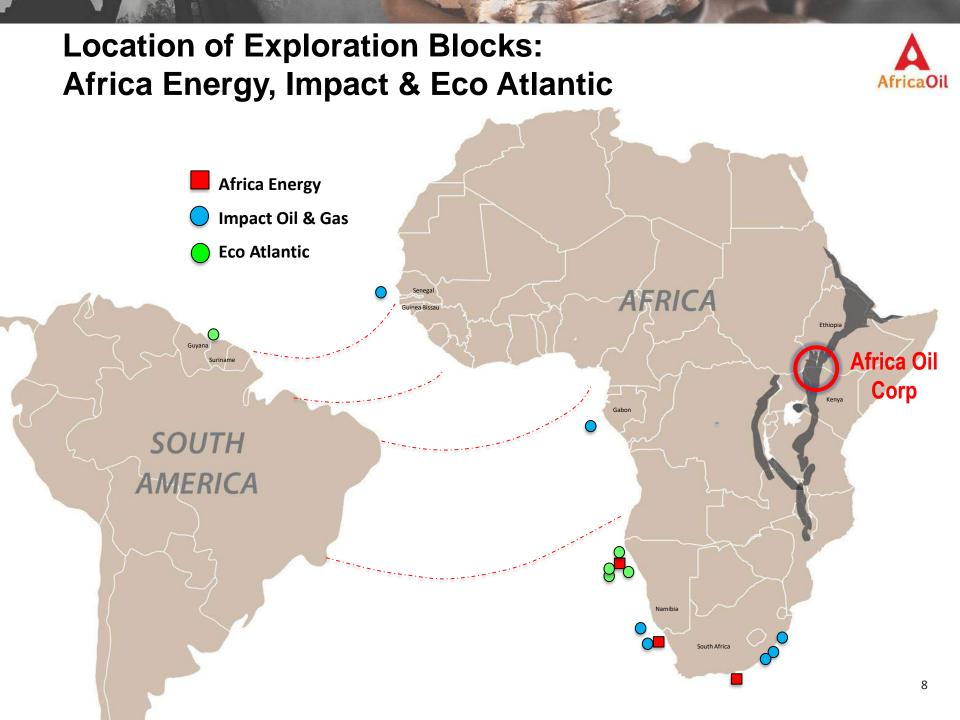
- Have an impressive portfolio of deep water exploration blocks, most of which have farm in agreements and carries by major oil companies (Exxon, TOTAL, Statoil, CNOOC).
- Private U.K. Company

Eco-Atlantic Oil & Gas Ltd. (3 years) (ownership interest ~19.75%)

- Namibia: multiple high potential prospective blocks which will be derisked by planned Africa Energy well
- Guyana: updip and adjacent to Exxon Liza discovery and play fairway
- Right to take 20% ground floor interest in new blocks
- TSXV/AIM listed

Africa Energy Corp. (2 years) (ownership interest ~28%)

- Strong inventory of exploration prospects, including high potential TOTAL operated South Africa Block and Tullow operated Namibia Block –both with wells planned in 2018
- Multiple prospective opportunities being evaluated
- TSXV listed



Location of Exploration Blocks: Africa Energy, Impact & Eco Atlantic



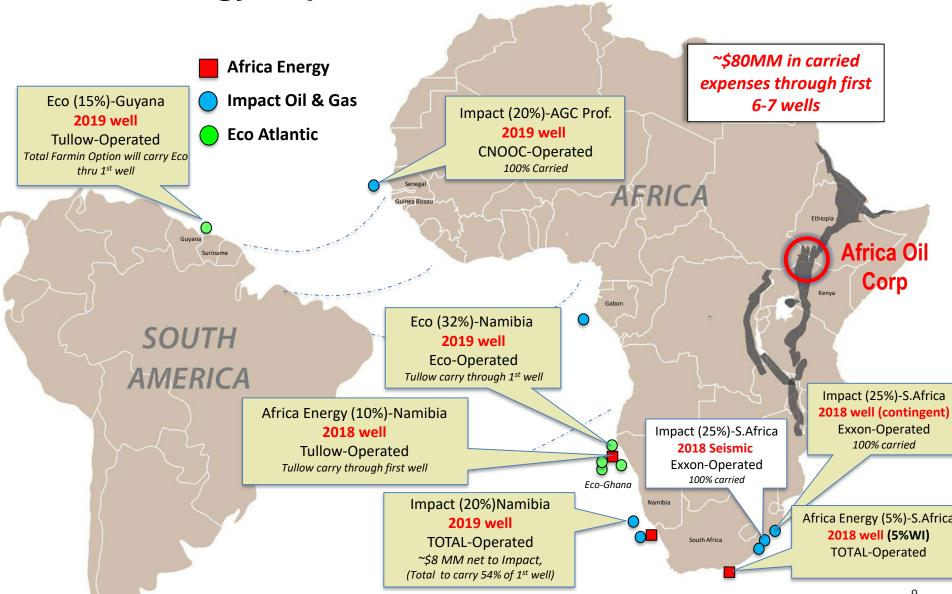


Table of Interests



- Investments in AEC, Eco, and Impact provide participation in 15 exploration blocks
- Exposure to ~6-7 high-impact exploration wells over the next 2 years
- Low exposure or carried wells, with majors operating most blocks
- Eco and Impact will be carried for ~\$80MM through the next 6-7 wells
- AOC to pay ~\$31MM for ~20% interest in Eco-Atlantic and ~25% in Impact

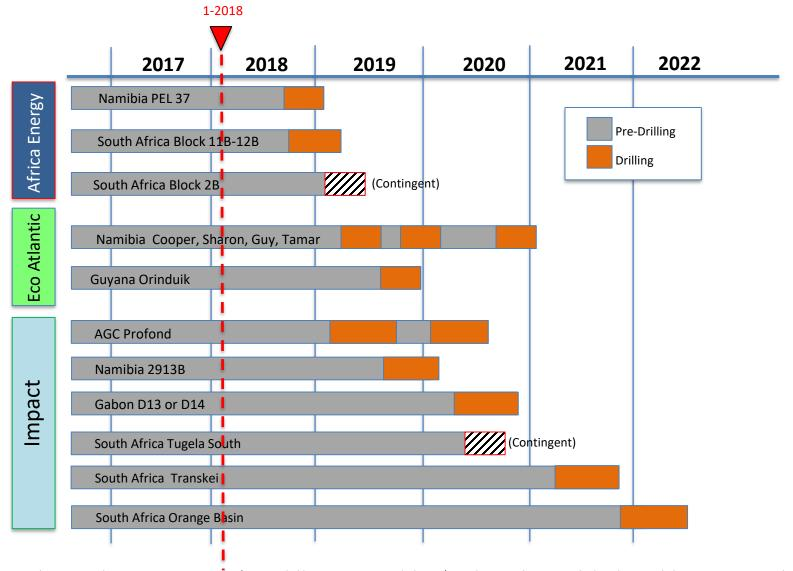
	٨
7	~

Plans for 2018-2019 wells

	Company	Country	Block	Net Interest	Operator	
. [
\bigstar	Impact	Senegal-G.Bissau	AGC Profond	20%	CNOOC	
	Impact	Gabon	D13-14	100%	Impact	
$\frac{1}{2}$	Impact	Namibia	2913B	20%	Total	
	Impact	S.Africa	Orange Basin Deep	20%	Total	
	Impact	S.Africa	Transkei-Algoa	25%	Exxon	
[Impact	S.Africa	Tugela S.	25%	Exxon	
, [· ·		÷	72.	Ü	
X	Eco-Atlantic	Namibia	PEL 30 (2012A)	33%	Eco-Atlantic (Tullow carried well)	
	Eco-Atlantic	Namibia	PEL 34 (2111 Ba, 2111 Aa)	50%	AZINAM	
	Eco-Atlantic	Namibia	PEL 33 (2213 A,B)	60%	Eco-Atlantic	
<u>,</u> [Eco-Atlantic	Namibia	PEL 50 (2211Ba, 2311A)	72%	Eco-Atlantic	
X	Eco-Atlantic	Guyana	Orinduik	15%	TULLOW	
				<u> </u>	×	
	Africa Energy	Namibia	PEL 37	10%	Tullow	
, [Africa Energy	S. Africa	2B	90%	Africa Energy	
\mathbf{X}	Africa Energy	S. Africa	11B-12B	5%	Total	

Potential Drilling Schedule: AEC, Eco & Impact

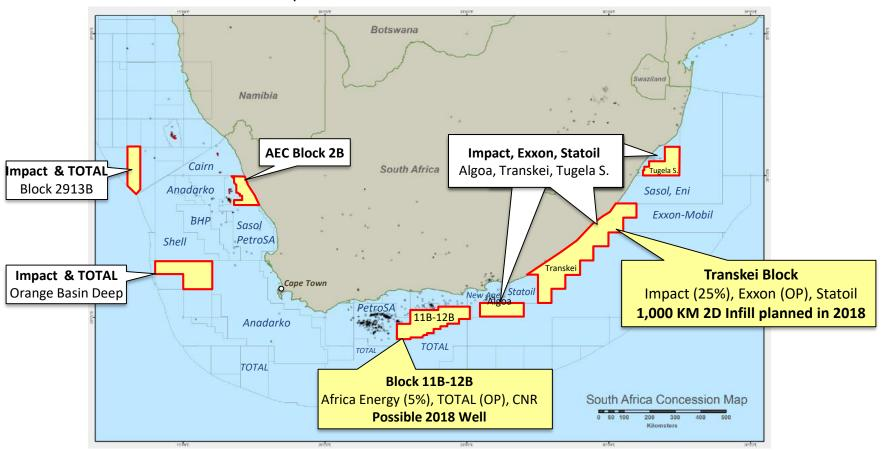




South Africa Activity Summary

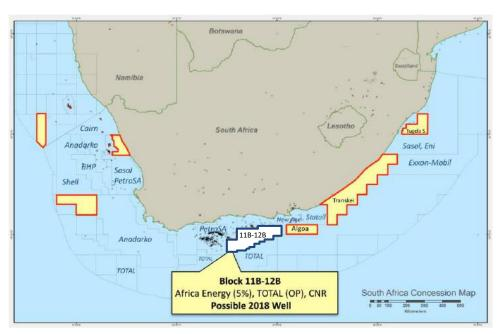


- AEC and Impact portfolios have exposure to deep-water plays offshore South Africa where majors and large independents are increasingly more active
- Africa Energy has acquired participation in highly-anticipated well to be drilled in late 2018 -2019 in the TOTAL-Operated Block 11B-12B

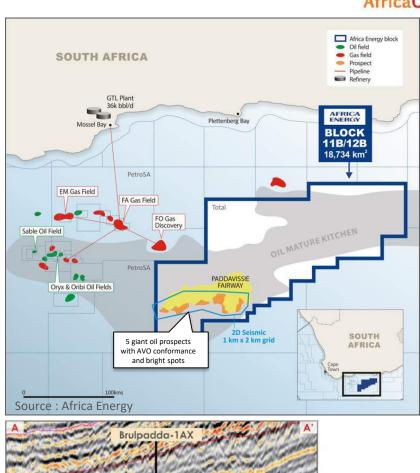


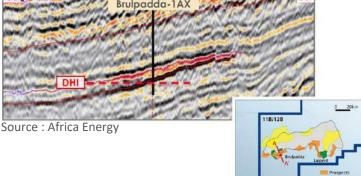
Africa Energy (5%)- South Africa Block 11B-12B





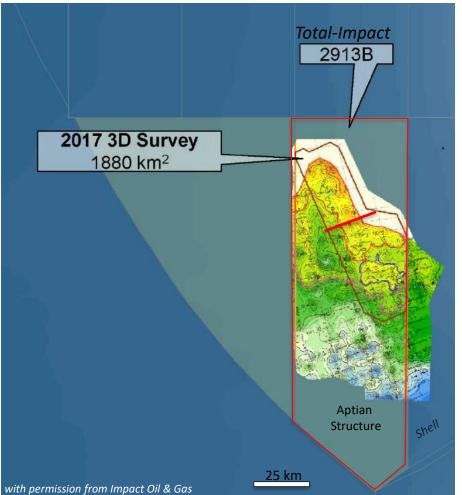
- TOTAL targeting late 2018 Re-entry of Brulpadda-1AX. Prior test was abandoned due to mechanical failure
- Exploratory well will test strong amplitude trend supported by DHI's (flat spots, amplitude conformance with structure)
- 5 high-quality DHI-driven oil prospects with large lead inventory for upside

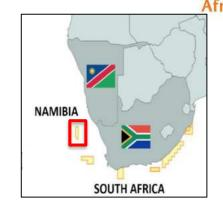


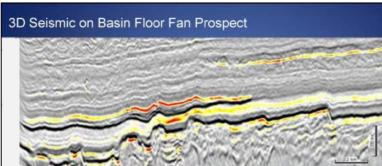


Impact (20%)- Namibia Basin Floor Fan Prospect


- Large basin floor fan supported by 'DHI' seismic signature
- 2019 well planned- multi-billion barrel potential in ultra deep water







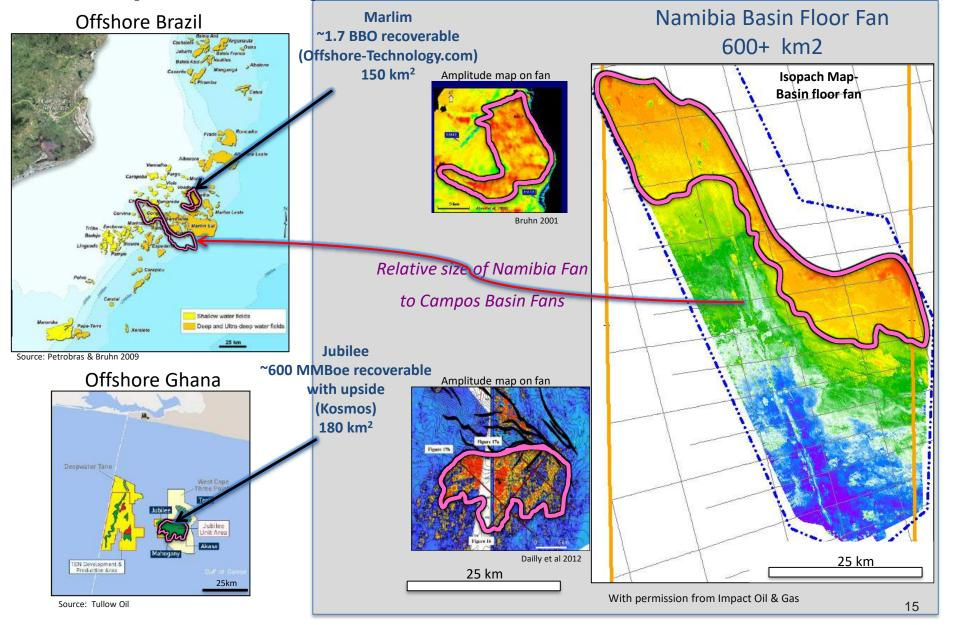
With permission from Impact Oil & Gas



Bruhn 2001

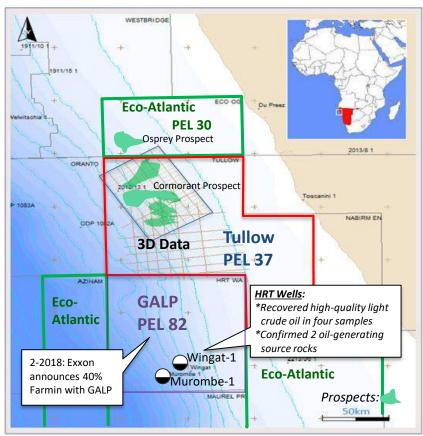
Namibia Basin Floor Channel & Fan Deposits Compared to Super Giants





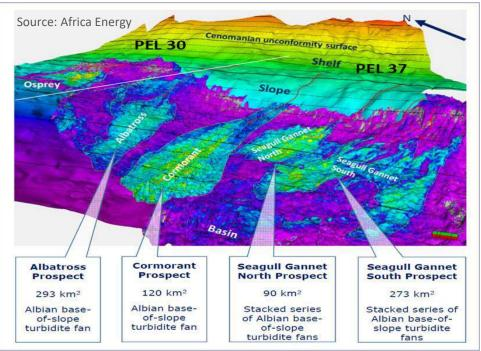
Africa Energy (10%)- Namibia Block PEL-37





Source: modified after Africa Energy

- Near-term well planned for 2018, Tullow operates
- Large basin-floor fans defined from 3D seismic amplitudes with areas comparable to 'supergiant' fan discoveries in Brazil and West Africa
- Proven source rock in Wingat-1 (recovered light oil) and Murombe-1 wells
- Additional prospectivity outside of 3D area



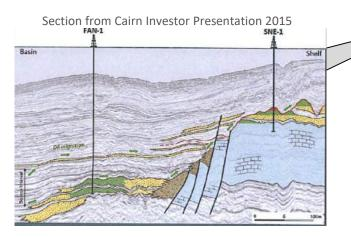
Impact (20%) Senegal-G. Bissau, AGC Profond

resources of 563 MMBO" (Cairn)

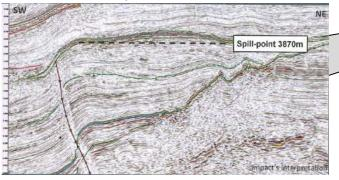


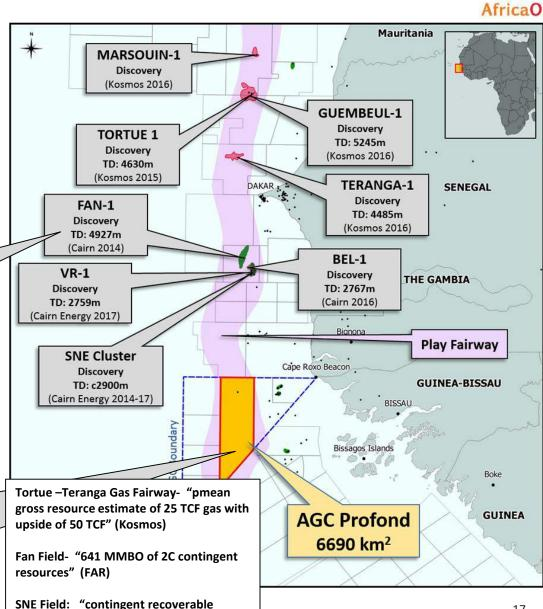
Senegal Shelf - Margin Play

- First well planned for 2019
- 3D seismic acquisition over entire block
- Large inventory of prospects



Section from Impact Investor Presentation 2017

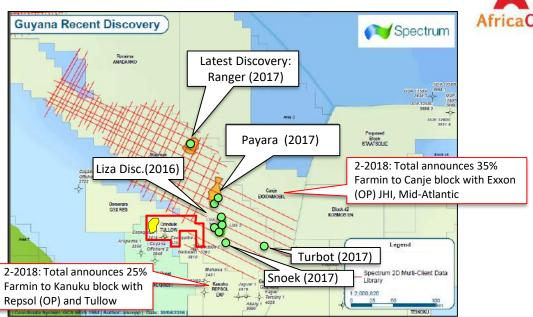




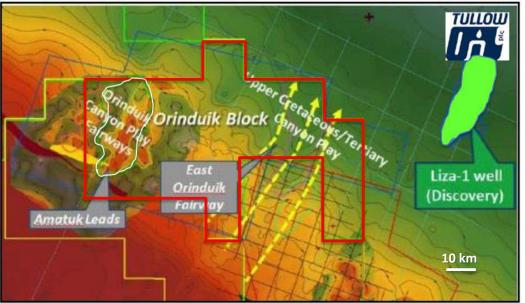
Eco Atlantic- Guyana Offshore South America

(40% WI)

- Tullow operates with 60%, Eco 40%
- TOTAL has an option to farmin to Eco for a 25% WI, leaving Eco with a 15%WI carried through drilling of the first well
- Emerging play with active exploration by Exxon, Hess, Nexen, TOTAL, Anadarko, Repsol, Tullow, DEA, Kosmos
- Updip of Exxon's Liza and other recent oil discoveries
 - > Estimated ~3.7 BBO discovered (Exxon)
 - > 150,000 bopd by 2020 increasing to 400,000 bopd by 2025 (Exxon)
- Multi-billion barrel oil play with multiple leads identified in block based on 3D seismic
- Reservoirs are likely channelized turbidite fans that may have DHI support



Source: Modified from Spectrum Geophysical



Transactions on Frontier Exploration Success



Portfolio exploration yielding superior returns

Buyer	Seller	Country	Working Interest Purchased %	Transaction Cost \$Millions	Implied Value per WI% \$Millions
PTTE	COVE	Mozambique	9	1900	224
Exxon	Eni	Mozambique	25	2800	112
ONGC	Anadarko	Mozambique	10	2600	260
ВР	Kosmos	Senegal-Mauritania	33-62%	916	20
Woodside	Conoco Phlllips	Senegal-Mauritania	35	430	12
Harel	Noble	Israel	3	360	120
ВР	Eni	Egypt	10	375	37.5
Rosneft	Eni	Egypt	30	1125	37.5

Producing Asset Strategy and Criteria



- Deploy portion of cash on hand, targeting free cash flowing assets, enhancing return and gaining oil price exposure
 - Maintain ability to fund Kenya development without issuing additional equity
 - Avoid early stage assets with high development spending requirements
 - Provide upside exposure to oil price recovery
- Focus on producing assets in Africa with cash flow
 - Stable cash flow at \$50-60 oil price mandatory
 - Oil rather than gas unless long term high value gas contracts in place
 - Upside development or exploration potential and funded from cash flow, highly desirable
- Currently reviewing several opportunities that fit above criteria

Summary



- Strong Financial Position \$392 million million cash (December 31, 2017)
 with a full carry on Kenya expenditures in 2018/2019 from Maersk
- Lokichar project now moving forward with optimized phased development that assures a low cost pipeline solution that unlocks basin potential
- New exploration portfolio strategy gives AOI exposure to highly prospective exploration projects, mostly carried by industry, with 2 to 3 high impact wells drilling every year for next 3 to 4 years
- M&A targeting a producing property to put our cash to work and expose ourselves to oil price recovery with development/appraisal upside
- No requirement for future equity raises to fund Kenya development or new exploration initiative
- Goal is to create an integrated Africa based oil company with production and cash flow to fund the world class development /exploration projects already secured in our portfolio

Cautionary Statements



This document has been prepared and issued by and is the sole responsibility of Africa Oil Corp. (the "Company") and its subsidiaries. It comprises the written materials for a presentation to investors and/or industry professionals concerning the Company's business activities. By attending this presentation and/or accepting a copy of this document, you agree to be bound by the following conditions and will be taken to have represented, warranted and undertaken that you have agreed to the following conditions.

This presentation may not be copied, published, distributed or transmitted. The document is being supplied to you solely for your information and for use at the Company's presentation to investors and/or industry professionals concerning the Company's business activities. It is not an offer or invitation to subscribe for or purchase any securities and nothing contained herein shall form the basis of any contract or commitment whatsoever. This presentation does not constitute or form part of any offer or invitation to whatsoever. sell or issue, or any solicitation of any offer to purchase or subscribe for, any shares in the Company in any jurisdiction nor shall it or any part of it nor the fact of its distribution form the basis of, or be relied on in connection with, any contract commitment or investment decision in relation thereto nor does it constitute a recommendation regarding the securities of the Company. The information contained in this presentation may not be used for any other purposes.

All statements other than statements of historical fact may be forward-looking statements. Statements concerning proven and probable reserves and resource estimates may also be deemed to constitute forward-looking statements and reflect conclusions that are based on certain assumptions that the reserves and resources can be economically exploited. Any statements that express or involve discussions with respect to predictions, expectations, beliefs, plans, projections, objectives, assumptions or future events or performance (often, but not always, using words or phrases such as "seek", "anticipate", "plan", "continue", "estimate", "expect, "may", "will", "project", "predict", "potential", "targeting", "intend", "could", "might", "should", "believe" and similar expressions) are not statements of historical fact and may be "forward-looking statements". Forward-looking statements involve known and unknown risks, uncertainties and other factors that may cause actual results or events to differ materially from those anticipated in such forward-looking statements. The Company believes that the expectations reflected in those forward-looking statements are reasonable, but no assurance can be given that these expectations will prove to be correct and such forward-looking statements should not be unduly relied upon. The Company does not intend, and does not assume any obligation, to update these forward-looking statements, except as required by applicable laws. These forward-looking statements involve risks and uncertainties relating to, among other things, changes in oil prices, results of exploration and development activities, uninsured risks, regulatory changes, defects in title, availability of materials and equipment, timeliness of government or other regulatory approvals, actual performance of facilities, availability of financing on reasonable terms, availability of third party service providers, equipment and processes relative to specifications and expectations and unanticipated environmental impacts on operati

This update contains certain forward looking information that reflect the current views and/ or expectations of management of the Company with respect to its performance, business and future events including statements with respect to financings and the Company's plans for growth and expansion. Such information is subject to a number of risks, uncertainties and assumptions, which may cause actual results to be materially different from those expressed or implied including the risk that the Company is unable to obtain required financing and risks and uncertainties inherent in oil exploration and development activities. Readers are cautioned that the assumptions used in the preparation of such information, such as market prices for oil and gas and chemical products, the Company's ability to explore, develop, produce and transport crude oil and natural gas to markets and the results of exploration and development drilling and related activities, although considered reasonable at the time of preparation, may prove to be imprecise and, as such, undue reliance should not be placed on forward-looking information. The Company assumes no future obligation to update these forward looking information except as required by applicable securities laws.

Certain data in this presentation was obtained from various external data sources, and the Company has not verified such data with independent sources. Accordingly, no representation or warranty, express or implied, is made and no reliance should be placed, on the fairness, accuracy, correctness, completeness or reliability of that data, and such data involves risks and uncertainties and is subject to change based on various factors.

No reliance may be placed for any purposes whatsoever on the information contained in this presentation or on its completeness. The Company and its members, directors, officers and employees are under no obligation to update or keep current information contained in this presentation, to correct any inaccuracies which may become apparent, or to publicly announce the result of any revision to the statements made herein except where they would be required to do so under applicable law, and any opinions expressed in them are subject to change without notice, whether as a result of new information or future events. No representation or warranty, express or implied, is given by the Company or any of its subsidiaries undertakings or affiliates or directors, officers or any other person as to the fairness, accuracy, correctness, completeness or reliability of the information or opinions contained in this presentation, nor have they independently verified such information, and any reliance you place thereon will be at your sole risk. Without prejudice to the foregoing, no liability whatsoever (in negligence or otherwise) for any loss howsoever arising, directly or indirectly, from any use of this presentation or its contents or otherwise arising in connection therewith is accepted by any such person in relation to such information.

Prospective and Contingent Resources



There is no certainty that any discovered resources referred to in this presentation will be commercially viable to produce. There is no certainty that any portion of the undiscovered resources will be discovered. If discovered, there is no certainty that it will be commercially viable to produce any portion of the resources.

Risks associated with discovering oil:

The estimates presented herein are based on all of the information available at the effective date of the resource estimate. New data or information is likely to have a material effect on the resource assessment values. Since the effective date of the resource estimates provided, the Company has continued to actively explore, with multiple 2D seismic crews operational and several exploration wells drilled. While discoveries have been made at Ngamia-1, Twiga South-1, and Etuko-1 in the Lokichar basin of the Tertiary rift in Kenya, there is no certainty that any additional resources will be discovered. Once discovered, there is no certainty that the discovery will be commercially viable to produce any portion of the resources. Given that most of the resources in the portfolio are in leads that require additional data to fully define their potential it is likely that significant changes to the resource estimates will occur with the incorporation of additional data and information.

Risk Associated with the Estimates:

In the event of a discovery, basic reservoir parameters, such as porosity, net hydrocarbon pay thickness, fluid composition and water saturation, may vary from those assumed by the Company's independent third party resource evaluator affecting the volume of hydrocarbon estimated to be present. Other factors such as the reservoir pressure, density and viscosity of the oil and solution gas/oil ratio will affect the volume of oil that can be recovered. Additional reservoir parameters such as permeability, the presence or absence of water drive and the specific mineralogy of the reservoir rock may affect the efficiency of the recovery process. Recovery of the resources may also be affected by well performance, reliability of production and process facilities, the availability and quality of source water for enhanced recovery processes and availability of fuel gas. There is no certainty that certain interests are not affected by ownership considerations that have not yet come to light.

Substantial Capital Requirements:

Africa Oil expects to make substantial capital expenditures for exploration, development and production of oil and gas reserves in the future. The Company's ability to access the equity or debt markets may be affected by any prolonged market instability. The inability to access the equity or debt markets for sufficient capital, at acceptable terms and within required time frames, could have a material adverse effect on the Company's financial condition, results of operations and prospects.

Ability to Execute Exploration and Development Program:

It may not always be possible for Africa Oil to execute its exploration and development strategies in the manner in which the Company considers optimal. Execution of exploration and development strategies is dependent upon the political and security climate in the host countries where the Company operates and agreement amongst the Company joint venture partners. The Company's exploration and development programs in Africa may involve the need to obtain approvals from relevant authorities who may require conditions to be satisfied or the exercise of discretion by the relevant authorities. It may not be possible for such conditions to be satisfied.

Absence of a Formal Development Plan including Required Funding:

There is no certainty the Company will prepare and have approved a development plan for any portion of the contingent resources or that the Company will be successful in funding any development should such a plan be prepared. General market conditions, the sufficiency of such a development plan and the outlook regarding oil and gas prices are some factors that will influence the availability of funding or the Company's ability to attract oil and gas industry partners to participate in the project.

Access to Infrastructure:

Currently there is limited local infrastructure for the production and distribution of oil and gas in the countries in which Africa Oil operates. Export infrastructure to enable other markets to be accessed has not yet been developed and is contingent on numerous factors including, but not limited to, sufficient reserves being discovered to reach a commercial threshold to justify the construction of export pipelines and agreement amongst various government agencies regulating the transportation and sale of oil and gas. Africa Oil is working with its joint venture partners and government authorities to evaluate the commercial potential and technical feasibility of discoveries made to date and potential future discoveries.

Additional Risks:

Additional risks associated with the estimate of the prospective and contingent resources include risks associated with the oil and gas industry generally (i.e. financing; operational risks in exploration, development and production; delays or changes in plans with respect to exploration or development projects or capital expenditures; the uncertainty of estimates and projections related to production; costs and expenses; health, safety, security and environmental risks; and the uncertainty of resource estimates), drilling equipment availability and efficiency, the ability to attract and retain key personnel, the risk of commodity price and foreign exchange rate fluctuations, the uncertainty associated with dealing with governments and obtaining regulatory approvals, and the risk associated with international activities.

Glossary of Terms and Disclaimers



Glossary of Terms

1C: Low Estimate Contingent Resource

2C: Best Estimate Contingent Resource

3C: High Estimate Contingent Resource

"Contingent Resources": quantities of petroleum estimated, at a given date, to be potentially recoverable from known accumulations using established or developing technology, but which are not currently considered to be commercially recoverable due to one or more contingencies. Contingencies are conditions that must be satisfied for a portion of contingent resources to be classified as reserves that are: (a) specific to project being evaluated; and (b) expected to be resolved within a reasonable timeframe. Contingencies may include factors such as economic, legal, environmental, political and regulatory matters or a lack of markets. It is also appropriate to classify as contingent resources estimated discovered recoverable quantities associated with a project in early evaluation stage.

Uncertainty Ranges for Resources

Estimates of resource volumes can be categorized according to the range of uncertainty associated with the estimates. Uncertainty ranges are described in the COGE Handbook as low, best and high estimates as follows:

A "low estimate" (1C) is considered to be a conservative estimate of the quantity that will actually be recovered. It is likely that the actual remaining quantities recovered will exceed the low estimate. If probabilistic methods are used, there should be at least a 90% probability (P90) that the quantities actually recovered will equal or exceed the low estimate.

A "best estimate" (2C) is considered to be the best estimate of the quantity that will actually be recovered. It is equally likely that the actual remaining quantities recovered will be greater or less than the best estimate. If probabilistic methods are used, there should be at least a 50% probability (P50) that the quantities actually recovered will equal or exceed the best estimate.

A "high estimate" (3C) is considered to be an optimistic estimate of the quantity that will actually be recovered. It is unlikely that the actual remaining quantities recovered will exceed the high estimate. If probabilistic methods are used, there should be at least a 10% probability (P10) that the quantities actually recovered will equal or exceed the high estimate.

Disclaimers

Analogous Information

Certain information in this document may constitute "analogous information" as defined in National Instrument 51-101 — Standards of Disclosure for Oil and Gas Activities ("NI 51-101"), including, but not limited to, information relating to areas, wells and/or operations that are in geographical proximity to or on-trend with prospective lands held by Africa Oil and its investee companies and production information related to wells that are believed to be on trend with such properties. Such information has been obtained from government sources, regulatory agencies or other industry participants.

Management of Africa Oil believes the information may be relevant to help define the reservoir characteristics in which Africa Oil may hold an interest and such information has been presented to help demonstrate the basis for Africa Oil's business plans and strategies. However, to the Company's knowledge, such analogous information has not been prepared in accordance with NI 51-101 and the Canadian Oil and Gas Evaluation Handbook ("COGE Handbook") and the Company is unable to confirm that the analogous information was prepared by a qualified reserves evaluator or auditor. Africa Oil has no way of verifying the accuracy of such information. There is no certainty that the results of the analogous information or inferred thereby will be achieved by the Company or any of its investee companies and such information should not be construed as an estimate of future production levels. Such information is also not an estimate of the reserves or resources attributable to lands held or to be held by Africa Oil and there is no certainty that the reservoir data and economics information for the lands held or to be held by Africa Oil will be similar to the information presented herein. The reader is cautioned that the data relied upon by the Company may be in error and/or may not be analogous to such lands held to be held by Africa Oil.

Information Regarding Disclosure on Resources

The resource estimates contained herein are estimates only and there is no guarantee that the estimated resources will be recovered. Volumes of resources have been presented based on a Company interest. Certain volumes are arithmetic sums of multiple estimates of contingent resources, which statistical principles indicate may be misleading as to volumes that may actually be recovered. Readers should give attention to the estimates of individual classes of resources and appreciate the differing probabilities of recovery associated with each class. The estimates of resources for individual properties may not reflect the same confidence level as estimates of resources for all properties, due to the effects of aggregation.

Supplementary Disclosure of Resources

Certain resource estimates in this presentation have been made by Tullow in accordance with their disclosure obligations under UK law and the policies of the London Stock Exchange. The Company believes such estimates have been prepared in accordance with the Society of Petroleum Engineers Petroleum Resources Management System (SPE-PRMS). While the Company takes no responsibility whatsoever for the resource estimates of Tullow, the Company believes the SPE-PRMS uses terminology and categories in a manner that is consistent with the terminology and categories in the COGE Handbook, has a scientific basis and requires the estimates of volume and value of resources to be based on reasonable assumptions. The Company is unable to confirm the effective date of the resource estimates of Tullow or that such estimates were prepared by a qualified resources evaluator or auditor within the meaning of NI 51-101. The Company refers to its press release dated May 10, 2016 which contains its curren 24 resource estimate in respect of Blocks 10BB and 13T with an effective date of December 31, 2015 that was prepared in accordance with NI 51-101.